
Bullwhip Quick Guide For The Impatient

Bullwhips are a type of whip that is typically made from leather or nylon. They are used for a variety of purposes, including cattle herding, selfdefense, and entertainment. Bullwhips can be dangerous if they are not used properly, so it is important to learn how to use them safely before attempting to crack one.

How to Crack a Bullwhip

The key to cracking a bullwhip is to snap your wrist quickly and forcefully. The whip should be held in your dominant hand, with your thumb and forefinger wrapped around the handle. The other end of the whip should be held in your non-dominant hand, with your thumb and forefinger pointing towards the ground.



Bullwhip: A Quick Guide for the Impatient by Robert Dante

🚖 🚖 🌟 🌟 🗧 5 ou	t of 5
Language	: English
File size	: 4521 KB
Text-to-Speech	: Enabled
Screen Reader	: Supported
Enhanced typesetting	: Enabled
Word Wise	: Enabled
Print length	: 58 pages



To crack the whip, start by swinging it back and forth in a circular motion. As you swing the whip, gradually increase the speed and force of your wrist snaps. The whip will eventually reach a point where it will snap loudly. It takes practice to learn how to crack a bullwhip properly. Don't get discouraged if you don't get it right away. Just keep practicing and you'll eventually get the hang of it.

Safety Tips

Bullwhips can be dangerous if they are not used properly. Here are a few safety tips to keep in mind:

- Never crack a bullwhip indoors. The whip can easily damage furniture or other objects.
- Always wear eye protection when cracking a bullwhip. The whip can snap back and hit you in the eye if you are not careful.
- Never crack a bullwhip around other people. The whip can easily injure someone if it hits them.
- If you are not sure how to use a bullwhip, ask for help from an experienced user.

Choosing a Bullwhip

There are a variety of different bullwhips available on the market. The best bullwhip for you will depend on your individual needs and preferences.

If you are a beginner, it is recommended that you start with a shorter whip, such as a 6-foot whip. Once you have mastered the basics of cracking a whip, you can then move on to a longer whip, such as a 10-foot or 12-foot whip.

The material of the whip is also an important consideration. Leather bullwhips are more durable and will last longer than nylon bullwhips.


However, leather bullwhips are also more expensive.

Once you have chosen a bullwhip, it is important to break it in before using it. To break in a bullwhip, simply crack it repeatedly until it becomes more flexible.

Bullwhips can be a fun and rewarding hobby. However, it is important to learn how to use them safely before attempting to crack one. By following the tips in this guide, you can avoid injury and enjoy the many benefits of bullwhip cracking.

Additional Resources


- Bullwhip World
- How to Crack a Bullwhip (video)
- How to Crack a Bullwhip (wikiHow)



Bullwhip: A Quick Guide for the Impatient by Robert Dante

🚖 🚖 🚖 🊖 👌 5 out of 5		
Language	: English	
File size	: 4521 KB	
Text-to-Speech	: Enabled	
Screen Reader	: Supported	
Enhanced typesetting : Enabled		
Word Wise	: Enabled	
Print length	: 58 pages	





French Pieces for Flute and Piano: A Journey into Enchanting Melodies

The world of classical music is adorned with countless gems, and among them, the exquisite repertoire of French pieces for flute and piano stands...



The Big Clarinet Songbook: A Musical Treasure for Aspiring Musicians

The clarinet, with its rich and evocative sound, has captured the hearts of music lovers worldwide. For aspiring clarinet players, honing their skills and...